



# **ENVIRONMENTAL PRODUCT DECLARATION**

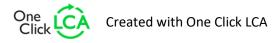
IN ACCORDANCE WITH EN 15804+A2 & ISO 14025 / ISO 21930

HTC-P2P Timber Connector Hilti AG



## EPD HUB, HUB-2539

Published on 14.02.2025, last updated on 16.05.2025, valid until 14.02.2030 Life Cycle Assessment study has been performed in accordance with the requirements of EN 15804, EPD Hub PCR version 1.1 (5 Dec 2023) and JRC characterization factors EF 3.1.









# **GENERAL INFORMATION**

### **MANUFACTURER**

Manufacturer	Hilti AG
Address	Feldkircherstrasse 100, 9494 Schaan, Liechtenstein
Contact details	sustainability@hilti.com
Website	www.hilti.group

## **EPD STANDARDS, SCOPE AND VERIFICATION**

Program operator	EPD Hub, hub@epdhub.com
Reference standard	EN 15804+A2:2019 and ISO 14025
PCR	EPD Hub Core PCR Version 1.1, 5 Dec 2023
Sector	Construction product
Category of EPD	Third party verified EPD
Parent EPD number	-
Scope of the EPD	Cradle to gate with options, A4-A5, and modules C1-C4, D
EPD author	Timothe Letient, Hilti AG
EPD verification	Independent verification of this EPD and data, according to ISO 14025:  ☐ Internal verification ☑ External verification
EPD verifier	Imane Uald Lamkaddam as an authorized verifier for EPD Hub

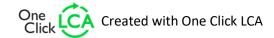
This EPD is intended for business-to-business and/or business-to-consumer communication. The manufacturer has the sole ownership, liability, and responsibility for the EPD. EPDs within the same product category but from different programs may not be comparable. EPDs of construction products may not be comparable if they do not comply with EN 15804 and if they are not compared in a building context.

#### **PRODUCT**

Product name	HTC-P2P Timber Connector
Additional labels	-
Product reference	2425950
Place(s) of raw material origin	-
Place of production	88255 Baindt-Schachen, Germany. Zhanjiang 524022 China
Place(s) of installation and use	-
Period for data	01/01/2023-31/12/2023
Averaging in EPD	Multiple products
Variation in GWP-fossil for A1-A3 (%)	N/A
GTIN (Global Trade Item Number)	-
NOBB (Norwegian Building Product Database)	-

#### **ENVIRONMENTAL DATA SUMMARY**

Declared unit	1 kg
Declared unit mass	1 kg
GWP-fossil, A1-A3 (kgCO₂e)	8,97E+00
GWP-total, A1-A3 (kgCO₂e)	7,81E+00
Secondary material, inputs (%)	63,5
Secondary material, outputs (%)	42
Total energy use, A1-A3 (kWh)	32,9
Net freshwater use, A1-A3 (m³)	0,07







# PRODUCT AND MANUFACTURER

#### **ABOUT THE MANUFACTURER**

The Hilti Group supplies the worldwide construction and energy industries with technologically leading products, systems, software and services. With about 34,000 team members in over 120 countries the company stands for direct customer relationships, quality and innovation. Hilti generated annual sales of more than CHF 6.5 billion in 2023. The headquarters of the Hilti Group have been located in Schaan, Liechtenstein, since its founding in 1941. The company is privately owned by the Martin Hilti Family Trust, which ensures its long-term continuity. The Hilti Group's purpose is making construction better, based on a passionate and inclusive global team and a caring and performance-oriented culture.

#### PRODUCT DESCRIPTION

The Hilti HTC-P2P is a point connector used to align and fasten horizontal panels made of Cross Laminated Timber (CLT), such as CLT floors. It provides tensile and shear resistance to in-plane loads and is approved for static and seismic applications. The product is made of cross-laminated veneer lumber in European beech and is installed in a pre-machined cutout in the CLT panel. Fastening is achieved using an impact wrench with a specially designed adapter. The product requires a declaration of performance considering the European Technical Approval ETA-24/1199, assessed based on EAD 130336-00-0603 Point connector-dovetail made of plywood for cross laminated timber. The product is design according to the EOTA Technical Report TR085.

Further information can be found at www.hilti.group.

#### PRODUCT RAW MATERIAL MAIN COMPOSITION

Raw material category	Amount, mass %	Material origin
Metals	49	Europe, China
Minerals	-	-
Fossil materials	-	-
Bio-based materials	51	Europe

#### **BIOGENIC CARBON CONTENT**

Product's biogenic carbon content at the factory gate

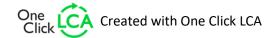
Biogenic carbon content in product, kg C	0,4527
Biogenic carbon content in packaging, kg C	0,0436

#### **FUNCTIONAL UNIT AND SERVICE LIFE**

Declared unit	1 kg
Mass per declared unit	1 kg
Functional unit	1 kg of Connector HTC-P2P 90mm M12
Reference service life	50

## **SUBSTANCES, REACH - VERY HIGH CONCERN**

The product does not contain any REACH SVHC substances in amounts greater than 0,1 % (1000 ppm).







# PRODUCT LIFE-CYCLE

#### SYSTEM BOUNDARY

This EPD covers the life-cycle modules listed in the following table.

Pro	Product stage			mbly ige		Use stage							nd of li	ife stag	Beyond the system boundaries					
A1	A2	А3	A4	A5	B1	В2	В3	В4	В5	В6	В7	C1	C2	СЗ	C4	D				
×	×	×	×	*	MND	MND	MND	MND	MND	MND	MND	×	×	×	×		×			
Raw materials	Transport	Manufacturing	Transport	Assembly	Use	Maintenance	Repair	Replacement	Refurbishment	Operational energy use	Operational water use	Deconstruction/ demolition	Transport	Waste processing	Disposal	Reuse	Recovery	Recycling		

Modules not declared = MND. Modules not relevant = MNR

## **MANUFACTURING AND PACKAGING (A1-A3)**

The environmental impacts considered for the product stage cover the manufacturing of raw materials used in the production as well as packaging materials and other ancillary materials. Also, fuels used by machines, and handling of waste formed in the production processes at the manufacturing facilities are included in this stage. The study also considers the material losses occurring during the manufacturing processes as well as losses during electricity transmission.

The anchor is made of 50% carbon steel and 50% plywood. The sleeve's steel and wire are produced in China, while the other steel components are

assumed to be procuded in Europe and the wood is produced in Baltic countries or in Romania. Transportation is by sea freight and lorry. The sleeve is produced in China and supplied to Germany, also transported by sea freight and lorry. The sleeve is cold-formed, machined, and tapped at Hilti's manufacturing site in China. The plywood is manufactured in Germany. All parts are then assembled and packaged automatically at the same site, in Germany. Faulty parts and production waste are considered in A3 and 100% recycled for steel based materials and 100% incenerated for heating for wood based materials. Packaging waste during production is minimal and therefore neglected. Electricity is used at every production stage, with compressed air mainly consumed by pneumatic drives during cold forming and automatic assembly. In the Hilti manufacturing site in China, electricity is 100% renewable, comprising 100% certified wind energy. For transportation to customers anchors are packed in cardboard sales boxes and transported on wooden pallets.

49% of the product is made of carbon steel. 100% of the carbon steel in the product is produced via blast oxygen furnace (BOF), with 20% recycled material. Based on the most comprehensive market information and internal evaluations, the recycled content is around 30% pre-consumer and 70% post-consumer material.

Steel Type	% of Product	Recycled Material (in Steel)	Steel Source	Recycled Steel Content (in Product)	Pre- Consumer	Post- Consumer	
Carbon	50%	20%	BOF	10%	3%	7%	

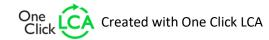
#### Notes

Recycled Material refers to the % of recycled material in the steel type

Recycled Content refers to the % contribution of recycled material to the total product

Recycled Content = (% Weight) x (% Recycled Material)

Pre-/Post Consumer = (% Recycled Content) × (% Pre- or Post-Consumer Share, 30% or 70%)







## TRANSPORT AND INSTALLATION (A4-A5)

Transportation impacts occurred from final products delivery to construction site (A4) cover fuel direct exhaust emissions, environmental impacts of fuel production, as well as related infrastructure emissions.

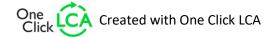
Transportation impacts that occurred from final product delivery to the construction site (A4) cover fuel direct exhaust emissions, environmental impacts of fuel production, as well as related infrastructure emissions. For phase A4, a sales-weighted average transport distance has been applied based on road transport from the logistic center in Nendeln, Liechtenstein to markets in Mainland Europe.

## **PRODUCT USE AND MAINTENANCE (B1-B7)**

No emissions during lifecycle as this product consumes no power in operation and requires no routine maintenance. Air, soil, and water impacts during the use phase have not been studied.

## PRODUCT END OF LIFE (C1-C4, D)

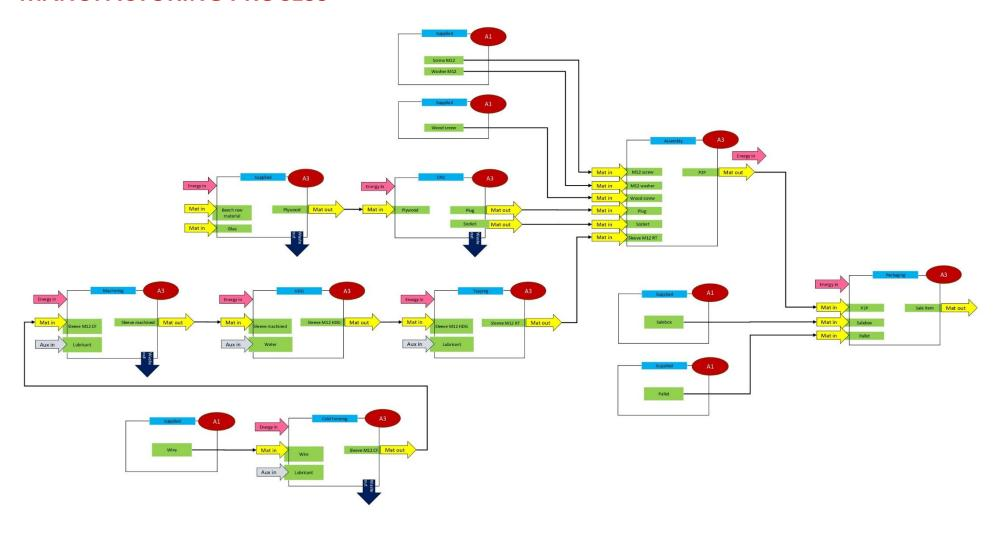
At the end of its life, 60% of products are assumede to be reused and 40% are wastes. The product wastes will be dismantled along with the building and separated using a screw driver. For steel based materials and according to studies from worldsteel.org, it is assumed that 85% of the material will be recycled, while 15% will be sent to a landfill. For wood based materials, 100% is assumed incinerated for heating purposes. Waste treatment distances are generally assumed to be 50 km. The energy required for demolition is considered negligible. Module D benefits are accounted for both the product and its packaging.







# **MANUFACTURING PROCESS**







# LIFE-CYCLE ASSESSMENT

#### **CUT-OFF CRITERIA**

The study does not exclude any modules or processes which are stated mandatory in the reference standard and the applied PCR. The study does not exclude any hazardous materials or substances. The study includes all major raw material and energy consumption. All inputs and outputs of the unit processes, for which data is available for, are included in the calculation. There is no neglected unit process more than 1% of total mass or energy flows. The module specific total neglected input and output flows also do not exceed 5% of energy usage or mass.

## **ALLOCATION, ESTIMATES AND ASSUMPTIONS**

Allocation is required if some material, energy, and waste data cannot be measured separately for the product under investigation. All allocations are done as per the reference standards and the applied PCR. In this study, allocation has been done in the following ways:

Data type	Allocation
Raw materials	No allocation
Packaging material	Allocated by mass or volume
Ancillary materials	Allocated by mass or volume
Manufacturing energy and waste	Allocated by mass or volume

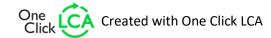
#### **AVERAGES AND VARIABILITY**

Type of average	Multiple products
Averaging method	Representative product
Variation in GWP-fossil for A1-A3 (%)	N/A

The averaging of products is calculated based on a mid size product which is also the bestselling one, the smallest and the biggest version. All products are identical except length and diameter

#### LCA SOFTWARE AND BIBLIOGRAPHY

This EPD has been created using One Click LCA EPD Generator. The LCA and EPD have been prepared according to the reference standards and ISO 14040/14044. The EPD Generator uses Ecoinvent v3.10.1 and One Click LCA databases as sources of environmental data. Allocation used in Ecoinvent 3.10.1 environmental data sources follow the methodology 'allocation, Cutoff, EN 15804+A2'.





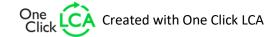


# **ENVIRONMENTAL IMPACT DATA**

## CORE ENVIRONMENTAL IMPACT INDICATORS - EN 15804+A2, PEF

Impact category	Unit	A1	A2	А3	A1-A3	A4	A5	B1	B2	В3	B4	B5	В6	В7	C1	C2	С3	C4	D
GWP – total <sup>1)</sup>	kg CO₂e	5,13E+00	2,70E+00	-2,22E-02	7,81E+00	3,77E-02	1,60E-01	MND	0,00E+00	7,50E-03	1,03E+00	1,86E-01	-9,57E-01						
GWP – fossil	kg CO₂e	6,13E+00	2,70E+00	1,32E-01	8,97E+00	3,77E-02	4,61E-03	MND	0,00E+00	7,50E-03	1,34E-02	1,86E-01	-1,76E-02						
GWP – biogenic	kg CO₂e	-1,02E+00	0,00E+00	-1,55E-01	-1,17E+00	0,00E+00	1,55E-01	MND	0,00E+00	0,00E+00	1,02E+00	0,00E+00	-9,39E-01						
GWP – LULUC	kg CO₂e	1,32E-02	1,31E-03	1,05E-03	1,56E-02	1,69E-05	8,86E-06	MND	0,00E+00	2,91E-06	1,58E-05	7,61E-05	1,25E-04						
Ozone depletion pot.	kg CFC-11e	4,60E-08	3,90E-08	2,58E-09	8,76E-08	5,56E-10	5,06E-11	MND	0,00E+00	1,35E-10	1,44E-10	9,93E-10	-8,05E-10						
Acidification potential	mol H⁺e	3,54E-02	7,53E-02	9,68E-04	1,12E-01	1,28E-04	2,82E-05	MND	0,00E+00	2,42E-05	1,44E-04	6,06E-04	-1,27E-04						
EP-freshwater <sup>2)</sup>	kg Pe	2,08E-03	8,65E-05	5,76E-05	2,22E-03	2,93E-06	1,22E-06	MND	0,00E+00	5,29E-07	7,27E-06	2,83E-03	3,76E-06						
EP-marine	kg Ne	6,24E-03	1,91E-02	2,72E-04	2,56E-02	4,22E-05	1,19E-05	MND	0,00E+00	8,09E-06	3,19E-05	2,07E-04	2,08E-05						
EP-terrestrial	mol Ne	7,55E-02	2,12E-01	2,79E-03	2,90E-01	4,59E-04	1,09E-04	MND	0,00E+00	8,80E-05	3,60E-04	2,03E-03	-3,10E-04						
POCP ("smog") <sup>3</sup> )	kg NMVOCe	2,05E-02	5,74E-02	8,41E-04	7,87E-02	1,89E-04	3,21E-05	MND	0,00E+00	3,71E-05	1,06E-04	5,97E-04	-1,23E-04						
ADP-minerals & metals <sup>4</sup> )	kg Sbe	1,49E-04	2,74E-06	1,85E-06	1,54E-04	1,05E-07	2,01E-08	MND	0,00E+00	2,32E-08	7,92E-07	7,82E-07	-3,33E-08						
ADP-fossil resources	MJ	6,78E+01	3,35E+01	2,01E+00	1,03E+02	5,47E-01	5,34E-02	MND	0,00E+00	1,07E-01	1,58E-01	1,18E+00	-2,58E-01						
Water use <sup>5)</sup>	m³e depr.	2,37E+00	9,27E-02	6,40E-02	2,53E+00	2,70E-03	2,37E-03	MND	0,00E+00	5,25E-04	2,51E-03	1,18E-02	8,39E-04						

<sup>1)</sup> GWP = Global Warming Potential; 2) EP = Eutrophication potential. Required characterisation method and data are in kg P-eq. Multiply by 3,07 to get PO4e; 3) POCP = Photochemical ozone formation; 4) ADP = Abiotic depletion potential; 5) EN 15804+A2 disclaimer for Abiotic depletion and Water use and optional indicators except Particulate matter and Ionizing radiation, human health. The results of these environmental impact indicators shall be used with care as the uncertainties on these results are high or as there is limited experience with the indicator.







## ADDITIONAL (OPTIONAL) ENVIRONMENTAL IMPACT INDICATORS - EN 15804+A2, PEF

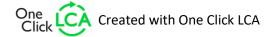
Impact category	Unit	A1	A2	А3	A1-A3	A4	A5	B1	B2	В3	B4	B5	В6	B7	C1	C2	С3	C4	D
Particulate matter	Incidence	5,18E-07	9,15E-08	1,79E-08	6,27E-07	3,77E-09	6,69E-10	MND	0,00E+00	6,48E-10	2,00E-09	6,58E-09	-3,38E-09						
Ionizing radiation <sup>6)</sup>	kBq 11235e	3,94E-01	1,48E-02	2,21E-02	4,31E-01	4,76E-04	2,17E-04	MND	0,00E+00	1,20E-04	5,69E-04	1,98E-03	-1,99E-03						
Ecotoxicity (freshwater)	CTUe	2,25E+01	2,56E+00	6,65E-01	2,57E+01	7,73E-02	2,85E-02	MND	0,00E+00	1,44E-02	9,20E-02	3,65E-01	-5,51E-02						
Human toxicity, cancer	CTUh	8,66E-09	5,50E-10	1,60E-10	9,37E-09	6,22E-12	4,61E-12	MND	0,00E+00	1,26E-12	1,08E-11	5,45E-11	-1,83E-11						
Human tox. non-cancer	CTUh	1,18E-07	9,02E-09	2,77E-09	1,30E-07	3,54E-10	2,17E-10	MND	0,00E+00	6,77E-11	6,87E-10	1,31E-09	-6,72E-10						
SQP <sup>7)</sup>	-	6,17E+01	5,02E+00	1,33E+01	8,00E+01	5,51E-01	3,27E-02	MND	0,00E+00	7,97E-02	3,00E-01	1,31E+00	-3,32E+00						

6) EN 15804+A2 disclaimer for lonizing radiation, human health. This impact category deals mainly with the eventual impact of low-dose ionizing radiation on human health of the nuclear fuel cycle. It does not consider effects due to possible nuclear accidents, occupational exposure nor due to radioactive waste disposal in underground facilities. Potential ionizing radiation from the soil, from radon and from some construction materials is also not measured by this indicator; 7) SQP = Land use related impacts/soil quality.

## **USE OF NATURAL RESOURCES**

Impact category	Unit	A1	A2	А3	A1-A3	A4	A5	B1	B2	В3	B4	B5	В6	B7	C1	C2	С3	C4	D
Renew. PER as energy <sup>8)</sup>	MJ	1,23E+01	2,49E-01	2,65E+00	1,52E+01	7,49E-03	-2,26E+00	MND	0,00E+00	1,70E-03	2,46E-02	4,86E-02	-7,68E-01						
Renew. PER as material	MJ	5,61E+00	0,00E+00	1,33E+00	6,94E+00	0,00E+00	-1,33E+00	MND	0,00E+00	0,00E+00	-5,61E+00	0,00E+00	1,07E+01						
Total use of renew. PER	MJ	1,79E+01	2,49E-01	3,97E+00	2,21E+01	7,49E-03	-3,59E+00	MND	0,00E+00	1,70E-03	-5,59E+00	4,86E-02	9,93E+00						
Non-re. PER as energy	MJ	6,79E+01	3,35E+01	1,93E+00	1,03E+02	5,47E-01	5,34E-02	MND	0,00E+00	1,07E-01	1,58E-01	1,18E+00	-2,52E-01						
Non-re. PER as material	MJ	0,00E+00	0,00E+00	8,26E-02	8,26E-02	0,00E+00	-8,26E-02	MND	0,00E+00	0,00E+00	0,00E+00	0,00E+00	1,33E+00						
Total use of non-re. PER	MJ	6,79E+01	3,35E+01	2,02E+00	1,03E+02	5,47E-01	-2,92E-02	MND	0,00E+00	1,07E-01	1,58E-01	1,18E+00	1,07E+00						
Secondary materials	kg	6,35E-01	1,46E-02	7,58E-03	6,57E-01	2,33E-04	6,61E-05	MND	0,00E+00	4,75E-05	1,83E-04	2,99E-04	1,53E-02						
Renew. secondary fuels	MJ	1,64E-03	4,41E-05	3,62E-02	3,79E-02	2,96E-06	4,26E-07	MND	0,00E+00	6,02E-07	8,34E-06	6,44E-06	-2,17E-04						
Non-ren. secondary fuels	MJ	0,00E+00	0,00E+00	0,00E+00	0,00E+00	0,00E+00	0,00E+00	MND	0,00E+00	0,00E+00	0,00E+00	0,00E+00	0,00E+00						
Use of net fresh water	m³	6,81E-02	2,35E-03	1,61E-03	7,20E-02	8,08E-05	2,61E-05	MND	0,00E+00	1,49E-05	6,92E-05	6,10E-04	2,38E-05						

8) PER = Primary energy resources.







## **END OF LIFE – WASTE**

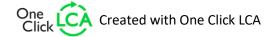
Impact category	Unit	A1	A2	А3	A1-A3	A4	A5	B1	B2	В3	B4	B5	В6	B7	C1	C2	C3	C4	D
Hazardous waste	kg	5,57E+00	4,20E-02	1,19E-02	5,62E+00	9,26E-04	6,16E-04	MND	0,00E+00	1,63E-04	1,24E-03	1,16E+00	7,00E-04						
Non-hazardous waste	kg	1,33E+01	5,87E-01	3,15E-01	1,42E+01	1,71E-02	6,34E-02	MND	0,00E+00	3,27E-03	3,48E-02	1,03E-01	-1,35E-02						
Radioactive waste	kg	1,04E-04	3,65E-06	5,67E-06	1,13E-04	1,18E-07	5,47E-08	MND	0,00E+00	3,00E-08	1,43E-07	4,97E-07	-2,00E-07						

## **END OF LIFE – OUTPUT FLOWS**

Impact category	Unit	A1	A2	А3	A1-A3	A4	A5	B1	B2	В3	B4	B5	В6	В7	C1	C2	С3	C4	D
Components for re-use	kg	0,00E+00	0,00E+00	0,00E+00	0,00E+00	0,00E+00	0,00E+00	MND	0,00E+00	0,00E+00	0,00E+00	0,00E+00	0,00E+00						
Materials for recycling	kg	0,00E+00	0,00E+00	6,56E-01	6,56E-01	0,00E+00	6,56E-02	MND	0,00E+00	0,00E+00	4,20E-01	0,00E+00	0,00E+00						
Materials for energy rec	kg	0,00E+00	0,00E+00	0,00E+00	0,00E+00	0,00E+00	0,00E+00	MND	0,00E+00	0,00E+00	0,00E+00	0,00E+00	0,00E+00						
Exported energy	MJ	0,00E+00	0,00E+00	0,00E+00	0,00E+00	0,00E+00	4,30E-01	MND	0,00E+00	0,00E+00	0,00E+00	0,00E+00	0,00E+00						
Exported energy – Electricity	MJ	0,00E+00	0,00E+00	0,00E+00	0,00E+00	MND	MND	MND	MND	MND	MND	MND	MND	MND	0,00E+00	0,00E+00	0,00E+00	0,00E+00	0,00E+00
Exported energy – Heat	MJ	0,00E+00	0,00E+00	0,00E+00	0,00E+00	MND	MND	MND	MND	MND	MND	MND	MND	MND	0,00E+00	0,00E+00	0,00E+00	0,00E+00	0,00E+00

## ENVIRONMENTAL IMPACTS – EN 15804+A1, CML / ISO 21930

Impact category	Unit	A1	A2	А3	A1-A3	A4	A5	B1	B2	В3	B4	B5	B6	B7	C1	C2	C3	C4	D
Global Warming Pot.	kg CO₂e	6,13E+00	2,69E+00	1,33E-01	8,95E+00	3,75E-02	5,91E-03	MND	0,00E+00	7,45E-03	1,34E-02	1,86E-01	-1,55E-02						
Ozone depletion Pot.	kg CFC-11e	3,92E-08	3,09E-08	2,08E-09	7,22E-08	4,44E-10	4,15E-11	MND	0,00E+00	1,08E-10	1,20E-10	7,99E-10	-1,02E-09						
Acidification	kg SO₂e	2,86E-02	6,00E-02	7,58E-04	8,94E-02	9,81E-05	2,11E-05	MND	0,00E+00	1,84E-05	1,16E-04	4,53E-04	-7,36E-05						
Eutrophication	kg PO <sub>4</sub> ³e	1,19E-02	6,74E-03	8,95E-04	1,96E-02	2,39E-05	6,55E-06	MND	0,00E+00	4,61E-06	1,64E-05	1,17E-04	-4,96E-06						
POCP ("smog")	kg C₂H₄e	1,76E-03	3,00E-03	6,98E-05	4,83E-03	8,74E-06	2,27E-06	MND	0,00E+00	1,71E-06	6,84E-06	3,27E-05	-1,11E-05						
ADP-elements	kg Sbe	1,49E-04	2,70E-06	1,82E-06	1,53E-04	1,02E-07	1,95E-08	MND	0,00E+00	2,27E-08	7,89E-07	4,76E-07	-2,43E-08						
ADP-fossil	MJ	6,15E+01	3,33E+01	1,60E+00	9,64E+01	5,39E-01	4,98E-02	MND	0,00E+00	1,05E-01	1,50E-01	1,15E+00	-2,25E-01						







## **ENVIRONMENTAL IMPACTS – GWP-GHG - THE INTERNATIONAL EPD SYSTEM**

Impact category	Unit	A1	A2	А3	A1-A3	A4	A5	B1	B2	В3	B4	B5	В6	В7	C1	C2	С3	C4	D
GWP-GHG <sup>9)</sup>	kg CO₂e	6,15E+00	2,70E+00	1,33E-01	8,98E+00	3,77E-02	4,62E-03	MND	0,00E+00	7,50E-03	1,34E-02	1,86E-01	-1,75E-02						

<sup>9)</sup> This indicator includes all greenhouse gases excluding biogenic carbon dioxide uptake and emissions and biogenic carbon stored in the product as defined by IPCC AR 5 (IPCC 2013). In addition, the characterisation factors for the flows - CH4 fossil, CH4 biogenic and Dinitrogen monoxide - were updated in line with the guidance of IES PCR 1.2.5 Annex 1. This indicator is identical to the GWP-total of EN 15804:2012+A2:2019 except that the characterization factor for biogenic CO2 is set to zero.





## **VERIFICATION STATEMENT**

#### **VERIFICATION PROCESS FOR THIS EPD**

This EPD has been verified in accordance with ISO 14025 by an independent, third-party verifier by reviewing results, documents and compliancy with reference standard, ISO 14025 and ISO 14040/14044, following the process and checklists of the program operator for:

- This Environmental Product Declaration
- The Life-Cycle Assessment used in this EPD
- The digital background data for this EPD

Why does verification transparency matter? Read more online
This EPD has been generated by One Click LCA EPD generator, which has been verified and approved by the EPD Hub.

#### THIRD-PARTY VERIFICATION STATEMENT

I hereby confirm that, following detailed examination, I have not established any relevant deviations by the studied Environmental Product Declaration (EPD), its LCA and project report, in terms of the data collected and used in the LCA calculations, the way the LCA-based calculations have been carried out, the presentation of environmental data in the EPD, and other additional environmental information, as present with respect to the procedural and methodological requirements in ISO 14025:2010 and reference standard.

I confirm that the company-specific data has been examined as regards plausibility and consistency; the declaration owner is responsible for its factual integrity and legal compliance.

I confirm that I have sufficient knowledge and experience of construction products, this specific product category, the construction industry, relevant standards, and the geographical area of the EPD to carry out this verification.

I confirm my independence in my role as verifier; I have not been involved in the execution of the LCA or in the development of the declaration and have no conflicts of interest regarding this verification.

Imane Uald Lamkaddam as an authorized verifier for EPD Hub Limited 14.02.2025



